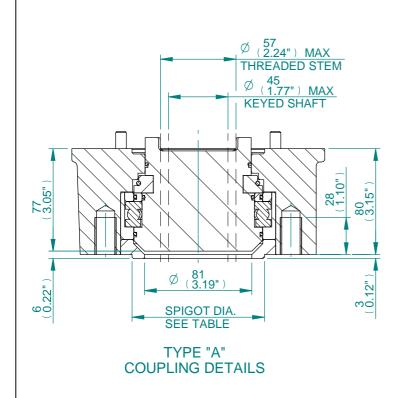
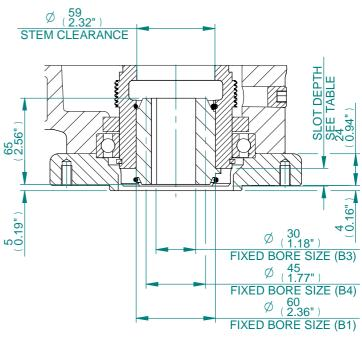
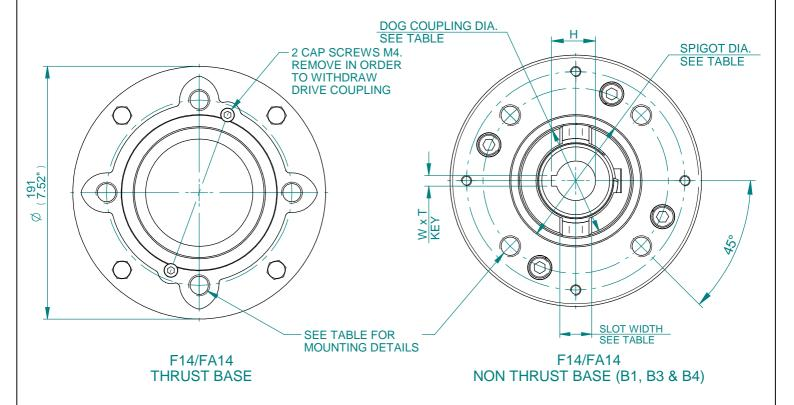


CK-DS





TYPE 'B1/B3/B4' **COUPLING DETAILS**



DOG COUPLING DETAILS			
SLOT WIDTH	20		
SLOT DEPTH	13.4		
DOG COUPLING	Ø85		

B1, B3 & B4 KEY DETAILS		
DESCRIPTION	F14/FA14	
KEY (B1) WxT	18x11	
KEY (B3) WxT	8x7	
MAX. KEY (B4) WxT	14x9	
H (B1)	64.4	
H (B3)	33.3	
H (B4) MAX	48.8	

	BASEPLATE DETAILS						
	TYPE	BASEPLATE	SPIGOT DIA.	HOLE DETAILS (45° OFF CENTRES)			
	ISO F14	STANDARD —	Ø99.964/99.910	4 HOLES M16X16 (0.63") DEEP			
	150 F14			ON Ø140.0 (Ø5.51") P.C.			
	FA14		Ø3.749"/3.742"	4 HOLES 5/8"UNCx16 (0.63") DEEP			
				ON Ø139.7 (Ø5.50") P.C.			

O DO	Drawn	TAMIL	24-04-18
	Checked	BHARAT	24-04-18
₽	Approved	JOSE	24-04-18

Title

DIMENSIONAL DRAWING, CK250/500 & CKR250/500, 3 CONDUIT ENTRIES, AID / SMALL MOTOR, STANDARD ORIENTATION. This drawing and the information it contains are property of Rotork Controls Limited, and they will whole or in part, without the prior written consent of Rotork.

Α4	Doc Number	Ver No	Scale	Sheet No
A300N0ST00X		1	NTS	2 of 2