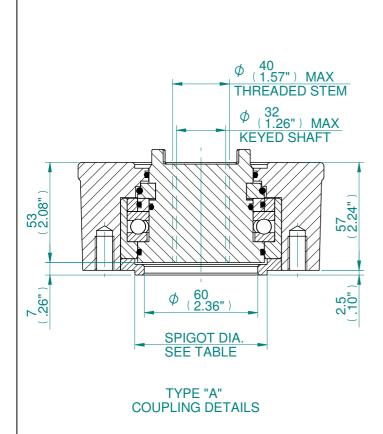
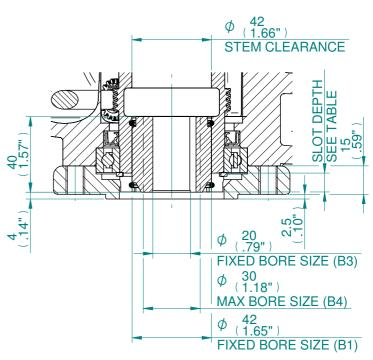
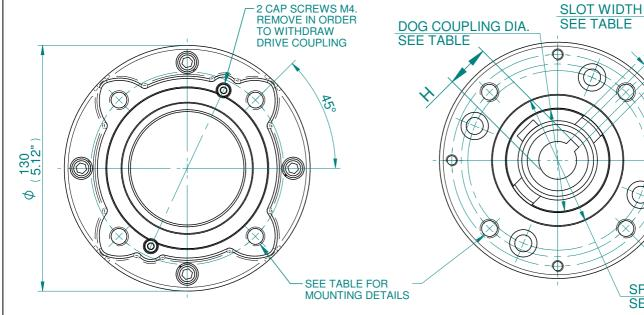


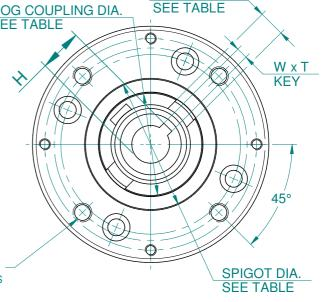
CK-DS





TYPE "B1, B3 & B4" COUPLING DETAILS





F10/FA10 NON-THRUST BASE (B1, B3 & B4)

DOG COUPLING DETAILS			
SLOT WIDTH	14		
SLOT DEPTH	10		
DOG COUPLING DIA.	Ø54		

B1, B3 & B4 KEY DETAILS		
DESCRIPTION	F10/FA10	
KEY (B1) WxT	12x8	
KEY (B3) WxT	6x6	
MAX. KEY (B4) WxT	8x7	
H (B1)	45.3	
H (B3)	22.8	
H (B4) MAX	33.3	

	BASEPLATE MOUNTING DETAILS					
	TYPE	BASEPLATE	SPIGOT DIA.	HOLE DETAILS (45° OFF CENTRES)		
	ISO F10	CTANDADD	Ø69.970/69.924	4 HOLES M10x15 (0.59") DEEP		
	130110		STANDARD	CTANDADD	269.970/69.924	ON Ø102.0 (Ø4.02") P.C.
	FA10	STANDARD	Ø2.310/2.305"	4 HOLES 3/8"UNCx15 (0.59") DEEP		
			02.310/2.303	ON Ø101.6 (Ø4.00") P.C.		

	י
\Box	С
回	Αŗ

TAMIL 15-10-18 Title 15-10-18 JOSE 15-10-18

F10/FA10

THRUST BASE

DIMENSIONAL DRAWING, CKA120 & CKRA120, 3 CONDUIT ENTRIES, AID/LARGE MOTOR, STANDARD ORIENTATION

A4 **Doc Number** A800N0BA00X Ver No Scale Sheet No **NTS** 2 of 2