

Keeping the World Flowing for Future Generations



ABM Quarter-Turn Gear Series For Use With Motorised Applications

The ABM series are rugged, industrial grade products manufactured with ductile iron housing components, featuring a polyurethane coating and high performance axial bearings.

Application

The ABM operators are quarter-turn devices intended for the operation of ball, plug and butterfly valves as well as power and process dampers. These gear operators are well suited for applications in chemical, power, waterworks, HVAC and most general industrial applications. The ABM operators will support electric actuators weight up to 46 kg (101 lbs) and a speed up to 96 rpm.

ABM Series

Quarter-Turn Gearboxes For Use With Motorised Applications

Features

- F10 / FA10 input flange
- Ductile iron housing
- C45 carbon steel input shaft
- Rugged construction
- Axial thrust bearings
- Stroke: 0 90° (± 5° adjustable)
- Removable insert
- ATEX approved

Environmental Specification

- Standard duty: IP67
- Temperature: -20 to +120 °C (-4 to +250 °F)

Options

- High temperature to +200 °C (392 °F)
- Low temperature to -60 °C (-76 °F)
- Firesafe to ISO 10497
- IP68: Marinised and buried

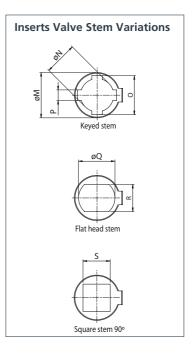
Туре	Ratio	Max. Torque Nm (lbf.in)	M.A. ±15%	Max. Stem Height mm (inch)	Weight kg (lbs)
AB550M	34 : 1	720 (6373)	12.0	79 (3.11)	11 (25)
AB880M	38:1	1440 (12745)	12.4	82 (3.23)	17 (38)
AB1250M	48 : 1	2000 (17702)	16.2	91 (3.58)	23 (51)
AB1250M/PR4	200.7 : 1	2000 (17702)	57.8	91 (3.58)	30 (65)

The published M.A. is achieved after a few cycles.

Turne	Dimensions Maximum (Inserts)									
Туре	ØМ	ØN	0	Р	ØQ	R	S			
AB550M	45.3 (1.78)	30 (1.18)	36.6 (1.44)	8 (0.31)	36.2 (1.43)	27 (1.06)	27 (1.06)			
AB880M	60 (2.36)	44 (1.73)	50.6 (1.99)	12 (0.47)	48.2 (1.90)	36 (1.42)	36 (1.42)			
AB1250M	60 (2.36)	44 (1.73)	50.6 (1.99)	12 (0.47)	48.2 (1.90)	36 (1.42)	36 (1.42)			

The ABM Series can have the quadrant machined to suit the valve stem or delivered with a blank insert to be machined by others.

Note: The insert option will reduce the stem size acceptance.

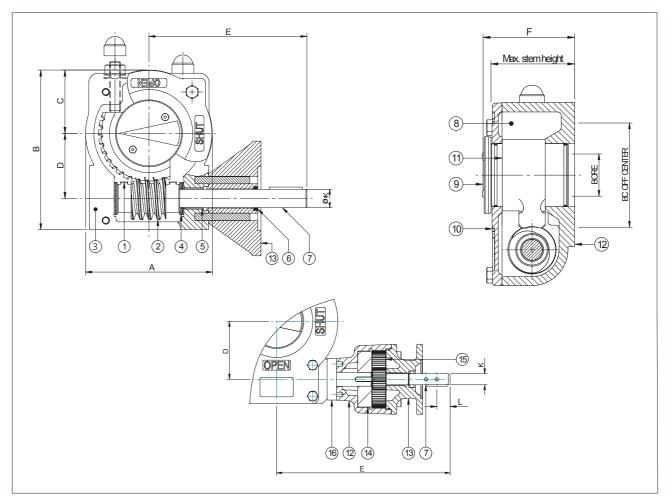


Material specification for Rotork ABM Quarter-turn Gear Series

No.	Description	Material	Notes
1	Set-screw	Carbon Steel	DIN915 / grade 12.9
2	Worm	Carbon Steel	C45 / AISI1045
3	Gasket	Liquid seal	-
4	Axial-bearing	Hardened Steel	-
5	Bushing	P10,P14	РАР
6	Oil-seal	Nitrile	-
7	Shaft	C45 carbon steel	C45 / AISI1045 (For PR the material is 40Cr Low Alloy Steel)
8	Grease	Renolit CLX2	-
9	Position indicator	Scanblend FS7 PC/ASA	-
10	Coverplate	Ductile iron	GGG40 / ASTM D60-40-18
11	Quadrant	Ductile iron	GGG40 / ASTM D60-40-18
12	Body	Ductile iron	GGG40 / ASTM D60-40-18
13	Cover + E-flange	Ductile iron	GGG40 / ASTM D60-40-18
14	Carrier	C45	BS970 080M40
15	Gear	Carbon Steel	C45 / AISI1045
16	Mounting plate	Steel	S235JR (1.0038 / EN10025-2)

Note: Due to the company's policy of continuous improvement, Rotork Gears reserves the right to change specification details without prior notice. Protected steel and stainless steel available.

Gearbox ABM Series



								Max Bore with insert		Max Bore in quadrant		<u></u>
Туре	A	В	с	D	E	F	ØK	Square mm (inch)	Round mm (inch)	Square mm (inch)	Round mm (inch)	Valve Connection BC acc. ISO 5211
	120 (5.42)	174 (C.05)	69 (2.72)	71 (2.80)	170 (6.69)	00 (2.40)	20 (0.79)	27 (1.00)	20 (1 10)	38 (1.49)	45 (1.77)	F07,F10,F12,F14
AB550M	138 (5.43)	174 (6.85)	09 (Z.7Z)	/1 (2.80)	170 (0.09)	88 (3.46)	20 (0.79)	27 (1.06)	30 (1.18)			F16
AB880M	200 (7.87)	226 (8.90)	100 (3.94)	86 (3.39)	182 (7.17)	92.5 (3.64)	20 (0.79)	36 (1.42)	44 (1.73)	46 (1.81)	60 (2.36)	F10,F12,F14,F16
AB1250M	221 (8.69)	258 (10.16)	110 (4.33)	104.5 (4.11)	200 (7.87)	103 (4.05)	20 (0.79)	36 (1.42)	44 (1.73)	50 (1.97)	65 (2.56)	F10,F12,F14,F16
AB1250M/PR4	221 (8.69)	258 (10.16)	110 (4.33)	104.5 (4.11)	313 (12.32)	103 (4.05)	20 (0.79)	36 (1.42)	44 (1.73)	50 (1.97)	65 (2.56)	F10,F12,F14,F16

FA Valve connection available. All dimensions in millimetres (inches).

IP RATING AND SPECIFICATION FOR ABM SERIES GEARBOXES								
Service:	Standard Duty	Marinised Duty	Buried Service Duty					
Duty	N	W	G					
IP Rating	IP67	IP68	IP68					
Time & Depth	30 min to a depth of 1 metre (3 feet)	72 hours to a depth of 1 metre (3 feet) in clean water	Buried service					
Input Shafts	C45 Carbon Steel or 40Cr Low Alloy Steel, Electrophoresis protection	C45 Carbon Steel or 40Cr Low Alloy Steel, Electrophoresis protection	C45 Carbon Steel or 40Cr Low Alloy Steel, Electrophoresis protection					
Fasteners	Steel	Stainless Steel A4	Stainless Steel A4					
Position Indicator	FS7 (plastic)	Powder coated Metal with O-Ring	Metal Non-rotating plate					

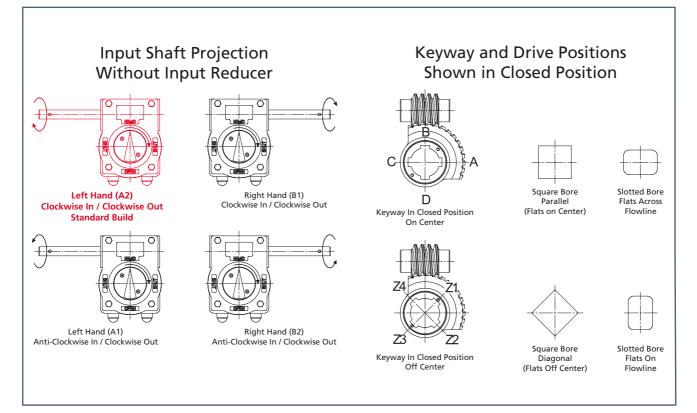
rotork°



ABM Series

Quarter-Turn Gearboxes For Use With Motorised Applications





A full listing of the Rotork sales and service network is available on our website.

www.rotork.com

PUB123-004-00 Issue 01/21

Corporate Headquarters Rotork plc

tel +44 (0)1225 733200 email mail@rotork.com

rotork

Electric Actuators and Control Systems Fluid Power Actuators and Control Systems Gearboxes and Gear Operators Precision Control and Indication

As part of a process of on-going product development, Rotork reserves the right to amend and change specifications without prior notice. Published data may be subject to change. For the very latest version release, visit our website at www.rotork.com The name Rotork is a registered trademark. Rotork recognises all registered trademarks. Published and produced in the UK by Rotork. POWJB0121